Tip:

You can view the presentation in full screen mode and change pages by using the arrow keys or the scroll wheel of the mouse.

To get into full screen mode, choose [View] on the menu and scroll down to [Full Screen] or simply press the key combination [Ctrl]+[L]. To leave the full screen mode, press the [Esc] key.

Please distribute this information widely

Pass this information on to:

Medical and complimentary practitioners

MPs and councillors

Planning officers

Local park and forestry authorities

Gardeners, horticultural societies, tree surgeons and nurseries

Local health authorities

Local government ecologists

Local environmental protection and conservation associations

Teachers, school governors and heads of schools

Friends and family

P)) ULS-SCHLAG

presents

Tree Damage from Chronic High Frequency Exposure?

Mobile Telecommunications, Radar, Point-to-point transmission systems, Terrestrial Radio and TV etc.

Timeline Sequence: "The Cherry Tree Hut"

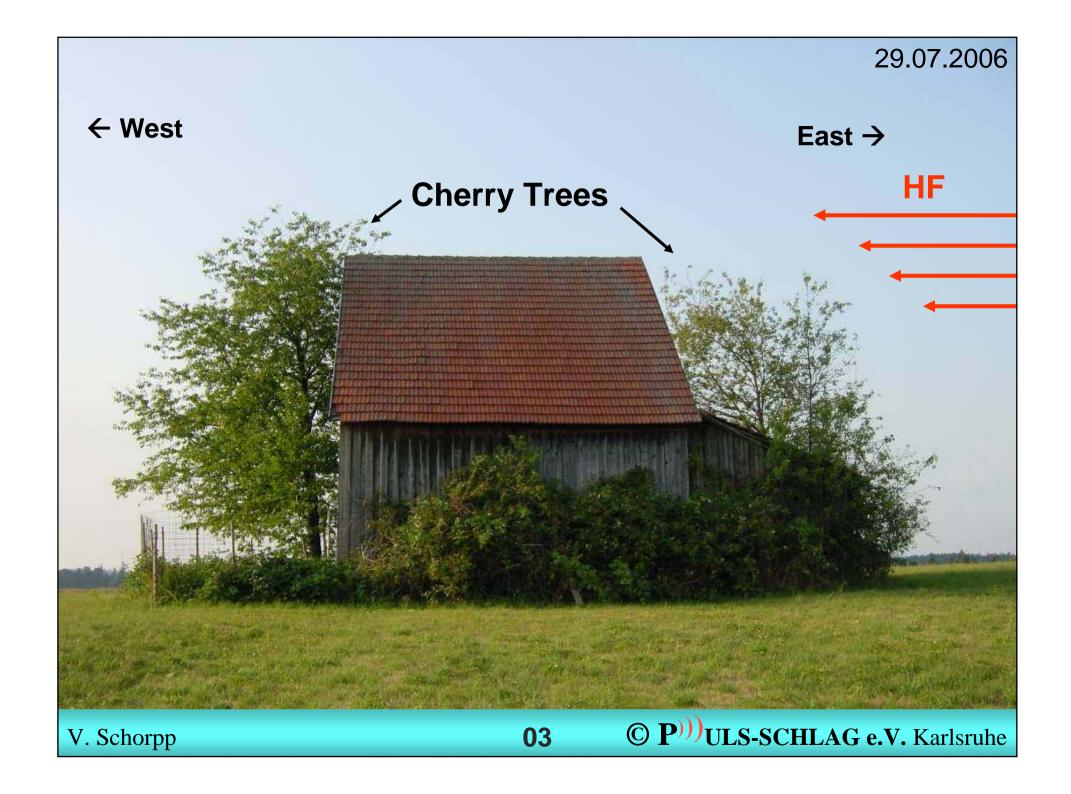
Issued: May 2007




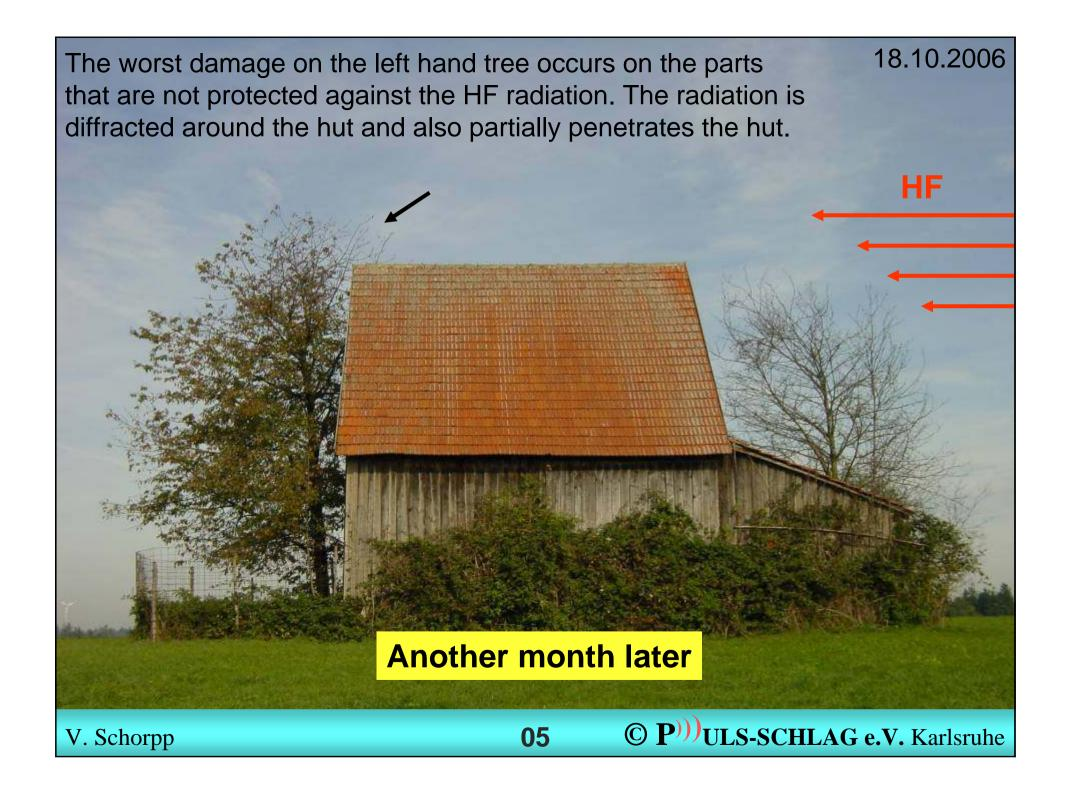
Dr.-Ing. Dipl.-Phys. Volker Schorpp


© P)) ULS-SCHLAG e.V. Karlsruhe, Germany


The Cherry Tree Hut



















Explanation model for the timeline sequence "The Cherry Tree Hut"

The hut is in an exposed position on the top of a softly sloping hill. Next to both gable sides are cherry trees. The HF radiation from transmitters on a distant water tower enters the picture from the right (east). The two young trees on the eastern side exhibit a lack of leaves in July – and this not only in the tree tops but throughout their entire structure which corresponds to their HF exposure pattern. As early as September, these trees are completely bare.

The left cherry tree (which is on the weather side) is somewhat protected from the radiation by the hut and the trees on the right hand side and shows a slower and spatially different damage pattern.

The branches of its tree top are taller than the hut and suffer comparable exposure to the trees on the right. These unprotected branches exhibit the fastest damage pattern within the whole tree. Already in July, they lack leaves. The radiation is diffracted around the hut and also partially penetrates the hut. Accordingly, the branches of the left hand tree exhibit a faster damage pattern near the edge of the hut than the branches near the middle of the hut. The area which is most protected from HF radiation carries a small number of drying leaves for the longest time. A healthy, undamaged cherry tree in this geographical region and climate would normally exhibit yellowing leaves around the middle of November, evenly distributed across its entire structure, and then shed the leaves within a few days. Any damage due to exposure to wind or weather would be more likely to occur – if at all – on the left hand tree (western side).

Tree Damage from Chronic High Frequency Exposure

More informations and explanations at

Please support P)) ULS-SCHLAG

IBAN DE37 6609 0800 0005 366097

BIC (SWIFT-Code) GENODE61BBB

Bank BBBank Karlsruhe

Please support our campaign for life!

The End